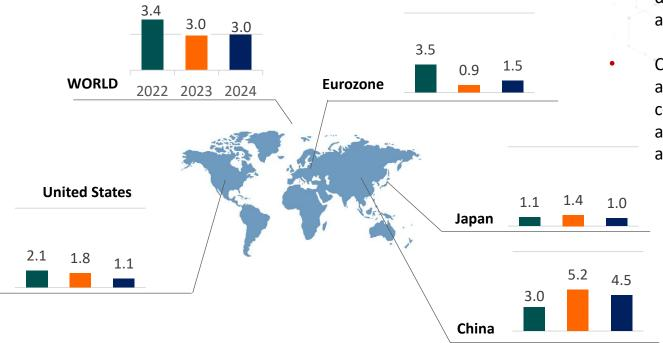


IMI Analyst Briefing 2023 Q2

August 4, 2023 Online

Global Economic Outlook

Economic Growth Figures



- Global outlook improved for 2023 due to strong consumer support and resilient US labor market
- China forecasted to slow in 2024 amid weak confidence among consumers, in housing market, and slowdown in manufacturing activity

 2022
 2023
 2024

 Global Inflation
 8.7
 6.8
 5.2

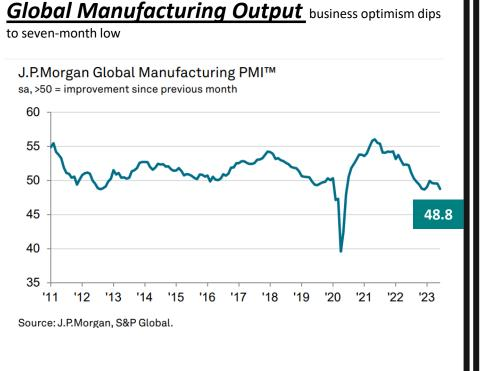
Source: IMF World Bank Outlook July 2023





GLOBAL ECONOMY AND OPERATING ENVIRONMENT

Global Manufacturing PMI and Electronics PMI



Electronics PMI Both new orders and production fell at the strongest rates since January, with firms indicating that high inflation and weaker economic conditions — notably in the US, Europe and mainland China — dampened demand.

S&P Global Electronics PMI

sa, >50 = improvement since previous month





Worldwide EMS Market by Segment, CAGR from 2022-2027







Communication **\$8.3%**



Computer **1.3%**



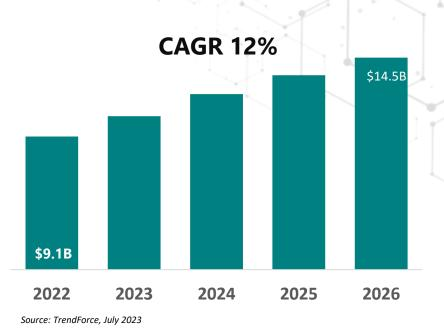
Industrial **\$5.4%**

Source: New Venture Research, July 2023





- EV adoption is driving the growth
- More than half of these PCBs are installed in the control system of Battery Electric Vehicle (BEVs)
- Growing popularity of automotive lightweighting is leading to a gradual shift toward the use of flexible printed circuits





1H 2023 ESG & Sustainability Performance

Employees (exc. STI) **13,781**

Male **42%** Female **58%**



Energy use from Renewable Sources 2022: 26% Target 100% by 2040



Waste Diverted from Landfill (Phils) 1H'23 99.0% vs 1H '22 98.7%



GHG Emission Scope 1 & 2 15% reduction y-o-y Target 50% total reduction from 2021-2030



Recycled Waste (kg) 1H'23 1,031K 1H'22 1,035K

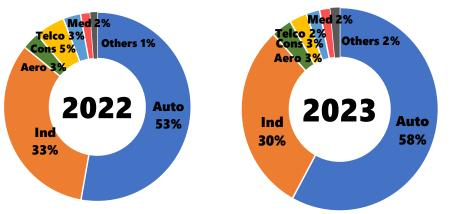




Financials

2023 Q2 Segment Updates

	'22 Q2	'23 Q2	Y/Y%	'22 1H	'23 1H	Y/Y%	
Auto	177.6	204.6	15%	360.4	401.0	11%	
Ind	126.3	103.4	-18%	228.4	209.5	-8%	
Aero/Def	9.1	11.5	27%	20.8	23.4	13%	۶
Cons	17.0	9.1	-46%	36.0	19.8	-45%	
Telco	11.5	8.2	-28%	20.9	15.4	-26%	
Medical	5.1	5.5	7%	11.6	12.3	6%	
TOTAL	356.9	345.1	-3%	690.9	691.9	0%	



Automotive:

 Successful price renegotiation and ramp up of new businesses in Europe leading revenue growth

Industrial:

- Slowdown of Chinese commercial/residential property sector leading to drop in Industrial product for buildings
- Demand decrease from China industrial facilities as customers deplete existing inventories
- Pushout of EV charging demand as customers upgrade models
- Exit of industrial asset tracking business

Aerospace:

 Recovery of business backlogs from previous quarters and realization of material sales

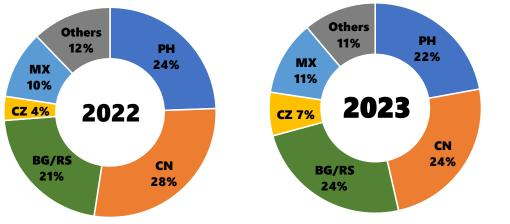
Consumer & Telco:

- Exiting low margin legacy businesses to make way for better profitability new customers
- Drop in laptop demand also driving consumer decrease



2023 Q2 Region Updates

	'22 Q2	'23 Q2	Y / Y %	'22 1H	'23 1H	Y/Y%
PH	96.2	67.5	-30%	163.6	145.4	-11%
CN	81.2	73.8	-9%	153.2	137.1	-11%
BG/Serbia	69.3	86.1	24%	147.6	168.0	14%
CZ	14.8	25.4	71%	25.5	46.2	81%
MX	38.4	41.6	8%	72.0	79.4	10%
VIA + STI	67.1	62.8	-6%	142.7	133.7	-6%
TOTAL	356.9	345.1	-3%	690.9	691.9	0%



> <u>PH</u>:

- Demand drop due pushout of orders by customers to deplete inventories in the channels while some customers still facing key material shortages
- Exit of major industrial asset tracking business

► <u>CN</u>:

► <u>EU</u>:

- Slowdown in demand from some industrial businesses, partly driven by downturn of the Chinese property market; While Automotive customers continue to suffer shortages
- Revenue slowdown is mitigated by better profitability margins due to continued cost rationalization
- Selling prices have successfully adjusted, contributing to better revenues and profitability
- High utilization rates have improved overhead utilization, also leads to opportunity to replace legacy low margin business with new customers
- New businesses in Czech Republic continue positive ramp-up
- Skilled talent pool in Europe remains very competitive

► <u>MX</u>:

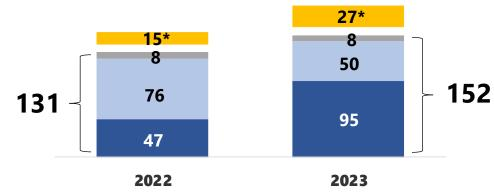
- Large new model business secured from existing automotive steering customer for SOP in Q4
- Delayed ramp of new biz, pushout of demand from existing customers due to component shortage

VIA +STI:

\$84M impairment booked for STI

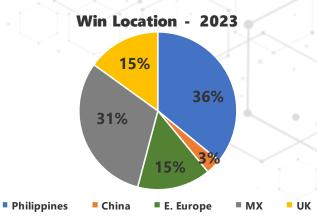


2023 1H Group Program Wins



Mobility Industrial Others STI* *IMI wins Annual Revenue Potential: STI wins total project size

Notable Wins in 2023		
Renewable Energy Battery Management	Industrial	Philippines
Steering System	Mobility	Mexico
Smoke and Damage Detector	Mobility	China
Automotive Lighting	Mobility	Serbia
Automotive HVAC	Mobility	Czech Republic
North American Telecom Infrastructure	Telco	Philippines
Streaming Meter	Industrial	Philippines







Partnership with Zero Motorcycles



ZERO

MOTORCYCLES

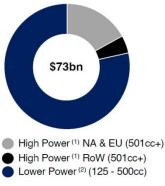
- California based world leader in electric motorcycles and power trains
- CYPHER III+, ZERO developed operating system, enables the rider a new level of customization and connection.
- Over 15 years of experience
- Over **18,000 bikes sold** and over **150M** miles of experience

Strategic Partnership with IMI

- Growing global demand for electric motorcycles.
- IMI has the competency of electronics manufacturing and motorcycle assembly under 1 roof.
- **IMI to support ZERO's Europe, Asia and other market volumes.** IMI will also support US demands for sub-assemblies.
- Start of production in July 2023 to grow to 16K motorcycles per year in 2025 generating 150 additional jobs
- **Pioneering activity for the Philippines** for the assembly of an electric motorcycle platform. Units to be made available locally by 2024

OVER \$1B TAM THROUGH ELECTRIFICATION

2020 MOTORCYCLE TAM



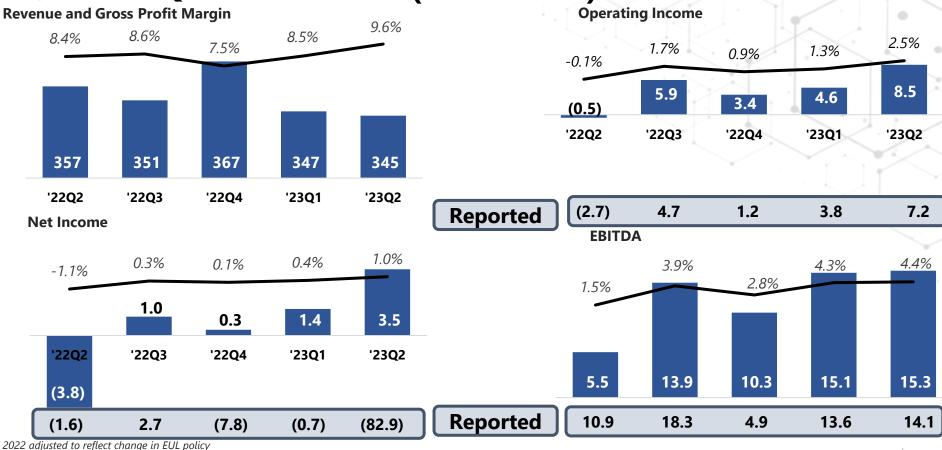
2020 POWERTRAIN⁽³⁾ TAM



(ê) IM

SOURCE: motorcyclesdata.com, Statistica, Grandview Research, Marketwatch & ZERO mgmt. estimates

2023 Q2 Performance (Non-GAAP)

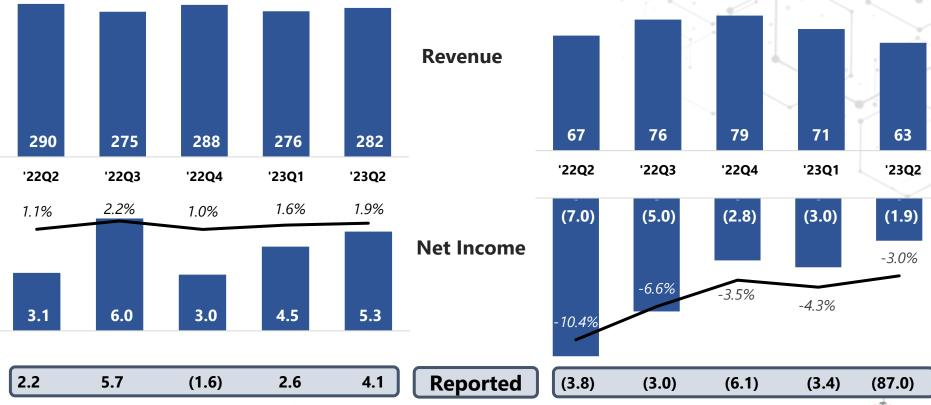




2023 Q2 Performance (Non-GAAP)

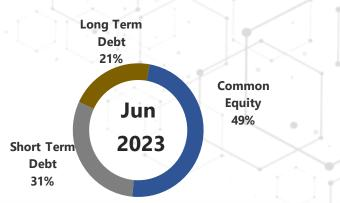
Wholly Owned Subsidiaries

Non Wholly Owned Subsidiaries





(US\$ Millions)	Dec 2022	Jun 2023	Post STI Divestment
Short-Term Debt	192.7	215.5	210.1
Long-Term Debt	150.4	147.0	147.0
Total Bank Debts	343.1	362.5	357.1
Cash and Investments	124.3	109.9	111.4
Net Debt / (Net Cash)	218.8	252.6	245.7
Common Equity Attributable to Parent	377.3	303.3	303.3



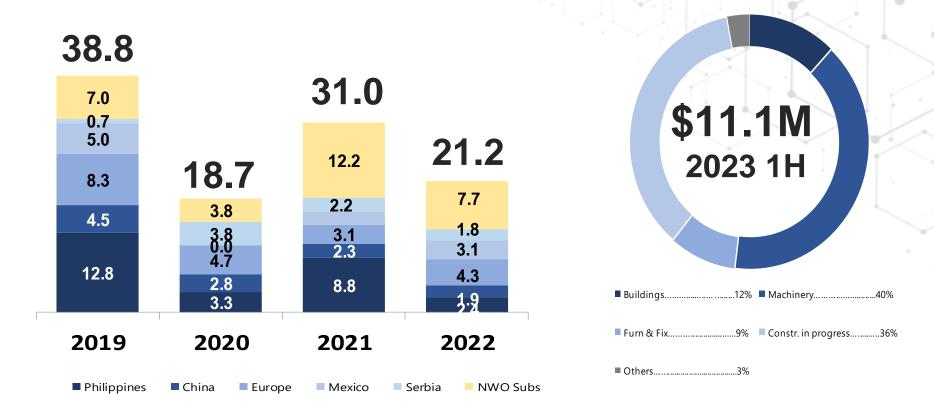
Key Financial Ratios	Dec 2022	Jun 2023	Post STI Divestment
Current ratio	1.51	1.43	1.47
Bank Debt/ Total Equity	0.83	1.05	1.02
Book value/share (\$)	\$0.17	\$0.14	\$0.14
Book value/share (PHP)	₱9.62	₱7.68	₱7.68

*Excluding Minority Interest ** Forex Rates at respective period close CONFIDENTIAL AND PROPRIETARY. Any use or dissemination of this material without the expressed written permission of Integrated Micro-Electronics Inc. and/or AC Industrial Technology Holdings Inc. is strictly prohibited.



.









- \$84 million one-off loss booked in June to cover STI impairment of goodwill and certain assets
 - Turnaround will require additional funding and management effort which we believe an alternative partner will be able to better provide.
 - Divestment of the company will allow IMI to focus on priority markets in mobility, industrial, connectivity and smart energy
 - Group profitability will improve and cash position will be better preserved after the divestment
- Successful price renegotiation, gradual easing of component shortage, and manufacturing efficiency initiatives have led to continued improvement in margins. Group GP margin is at 9.6% for the quarter, compared to the 7.8% for the whole year of 2022
- Inauguration of Zero Motorcycles manufacturing facility in Laguna happened in July. Business growth driven by additional adjacent opportunities with the continued electrification of mobility
- New projects from existing and new customers continue to be secured with \$152 million of annual revenue potential won in the first half of the year







0000

connect with us